# Microbes and Mineral Cycling

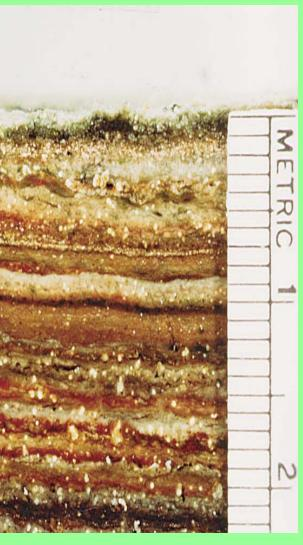
Biogeochemical cycles on a global scale

# Photosynthesis Is the Source of Atmospheric O<sub>2</sub>

- Cyanobacteria, which evolved the ability to split water into hydrogen ions and  $O_2$ , created atmospheric  $O_2$ .
- Accumulation of free  $O_2$  in the atmosphere made possible the evolution of aerobic metabolism.

## Extant Microbial Mat Communities





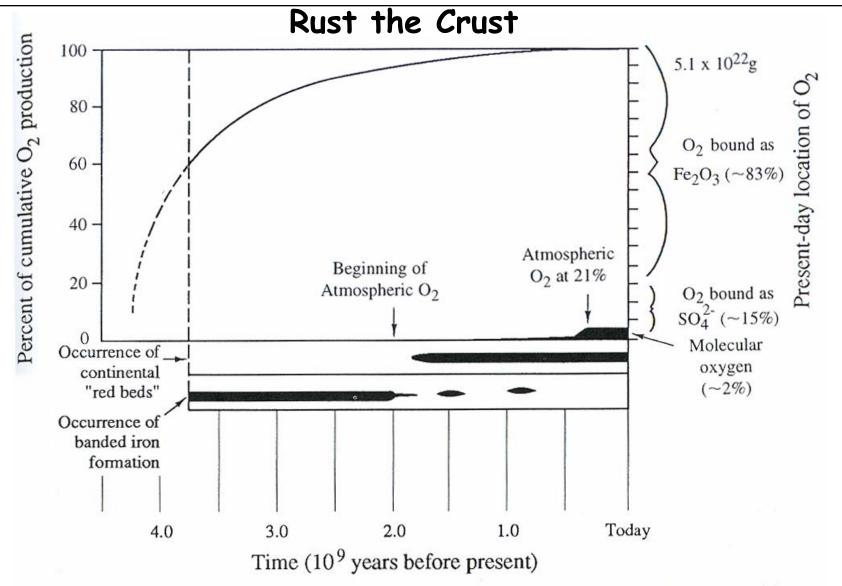
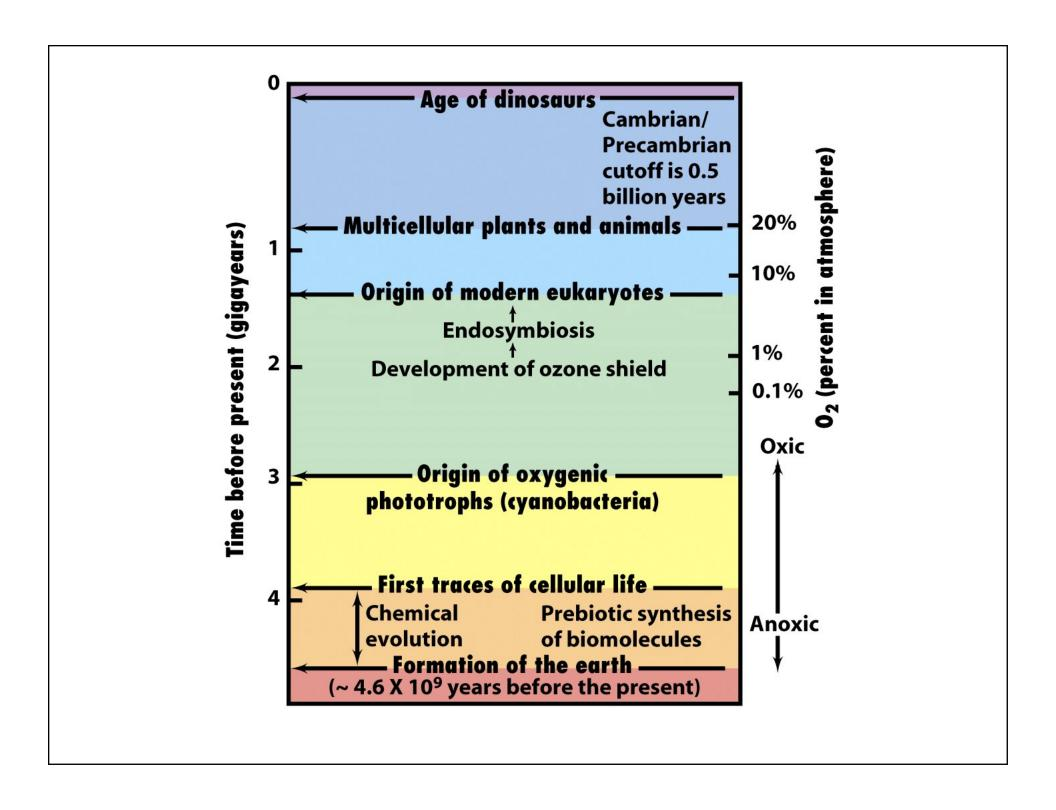
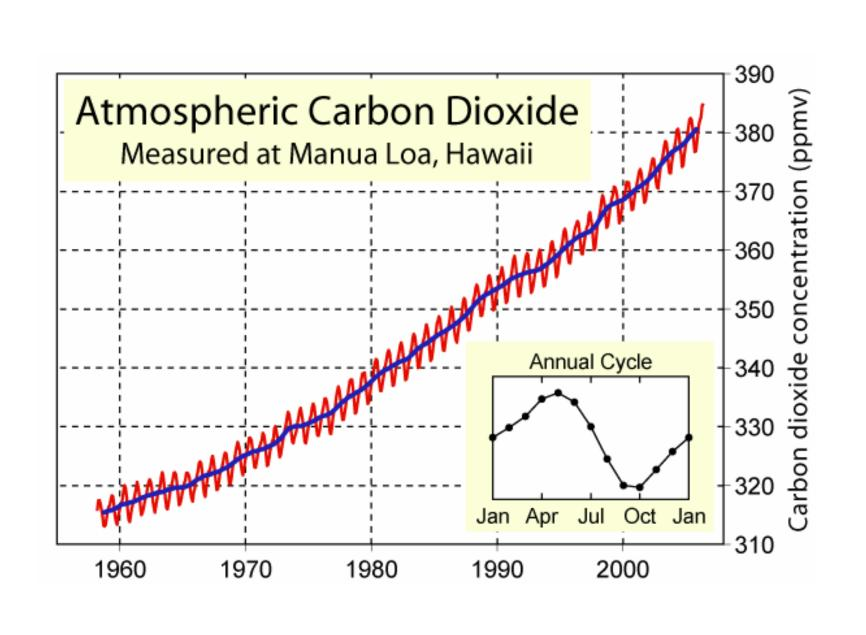


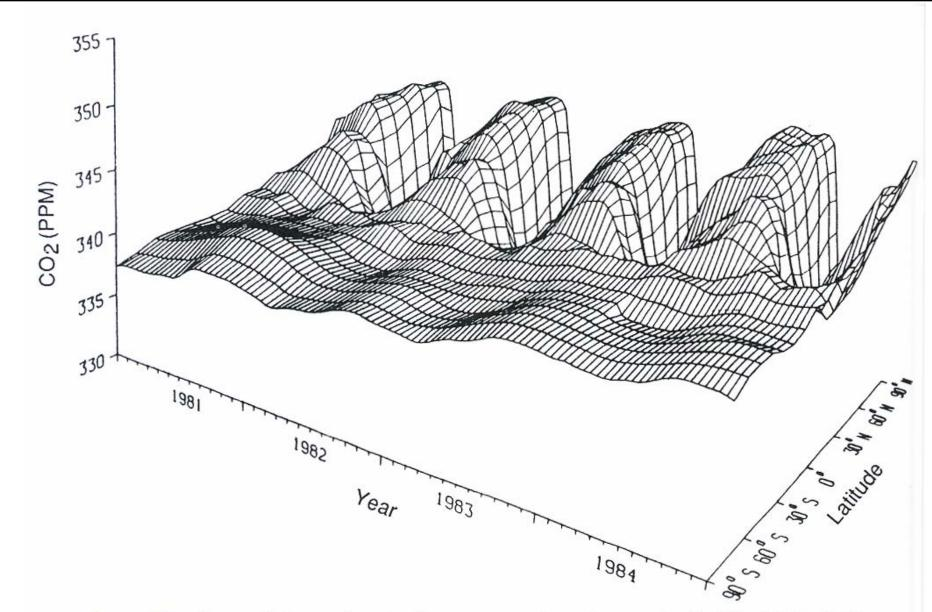
Figure 2.7 Cumulative history of  $O_2$  released by photosynthesis through geologic time. Of more than  $5.1 \times 10^{22}$  g of  $O_2$  released, about 98% is contained in seawater and sedimentary rocks, beginning with the occurrence of Banded Iron Formations at least 3.5 billion years ago (bya). Although  $O_2$  was released to the atmosphere beginning about 2.0 bya, it was consumed in terrestrial weathering processes to form Red Beds, so that the accumulation of  $O_2$  to present levels in the atmosphere was delayed to 400 mya. Modified from Schidlowski (1980).

#### Banded iron formations are evidence of oxygenic photosynthesis

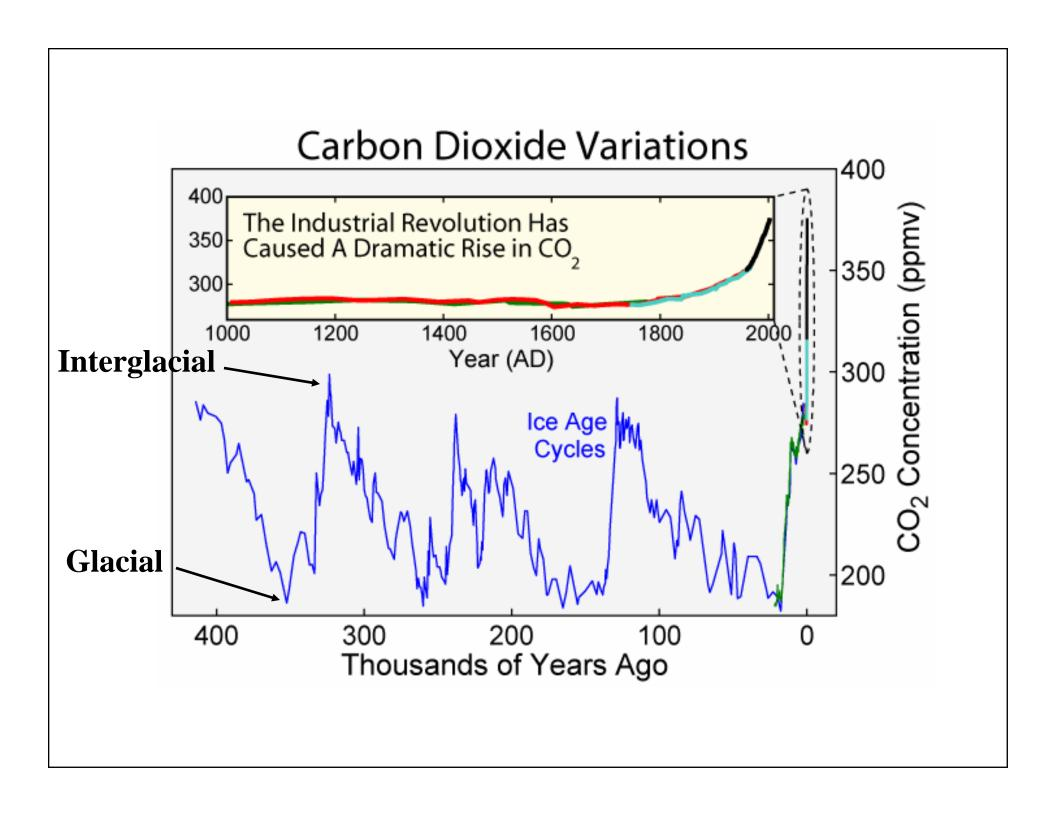




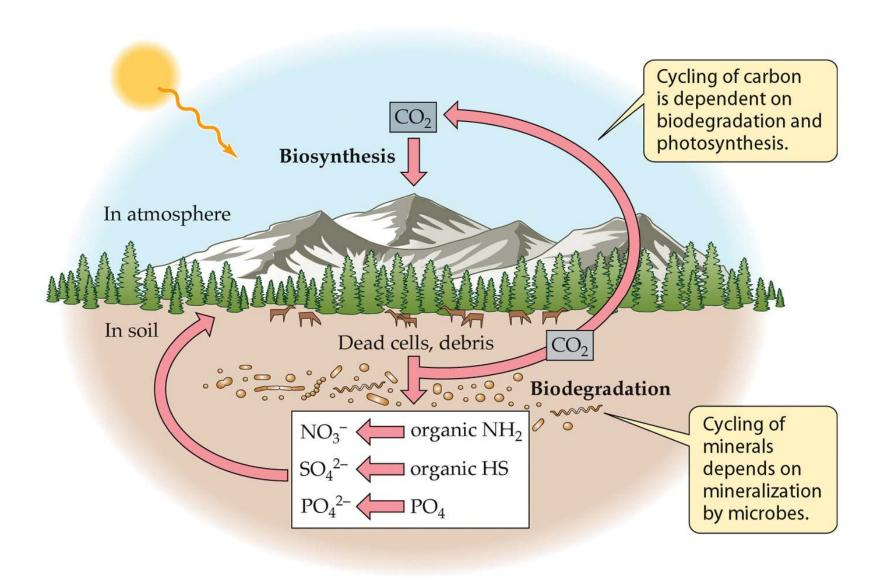




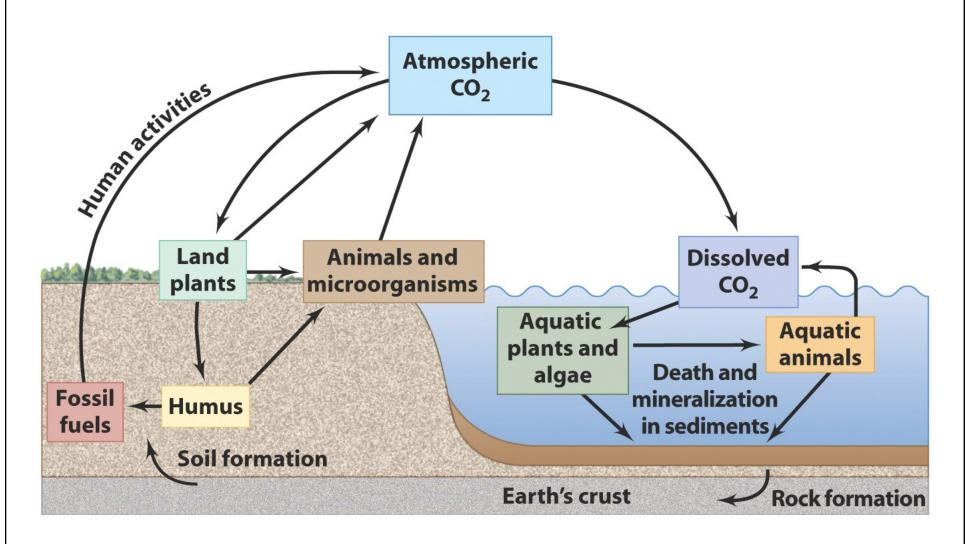
**Figure 3.6** Seasonal fluctuations in the concentration of atmospheric  $CO_2$  (1981–1984), shown as a function of  $10^{\circ}$  latitudinal belts (Conway et al. 1988). Note the smaller amplitude of the fluctuations in the southern hemisphere, reaching peak concentrations during northern hemisphere minima.



### Balance between biosynthesis and biodegradation



#### The carbon cycle, closely connected with oxygen cycle



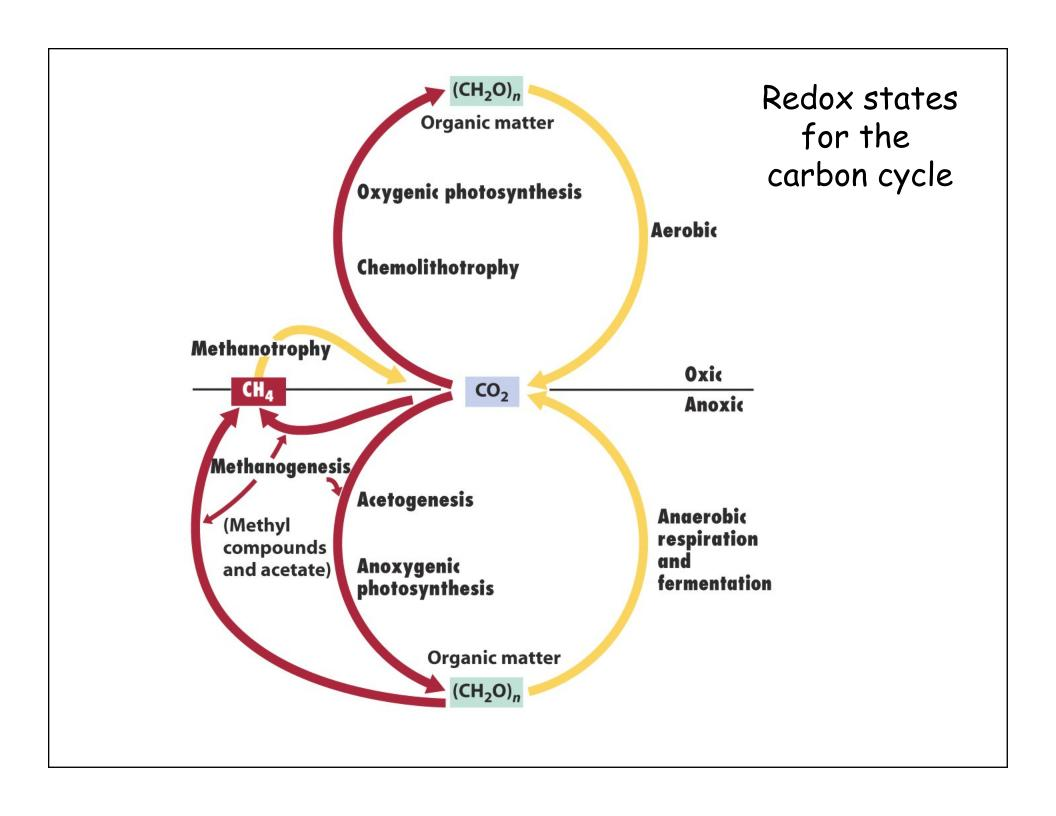
Most carbon in carbonate rocks & sediments

#### Table 19.3 Major carbon reservoirs on Earth

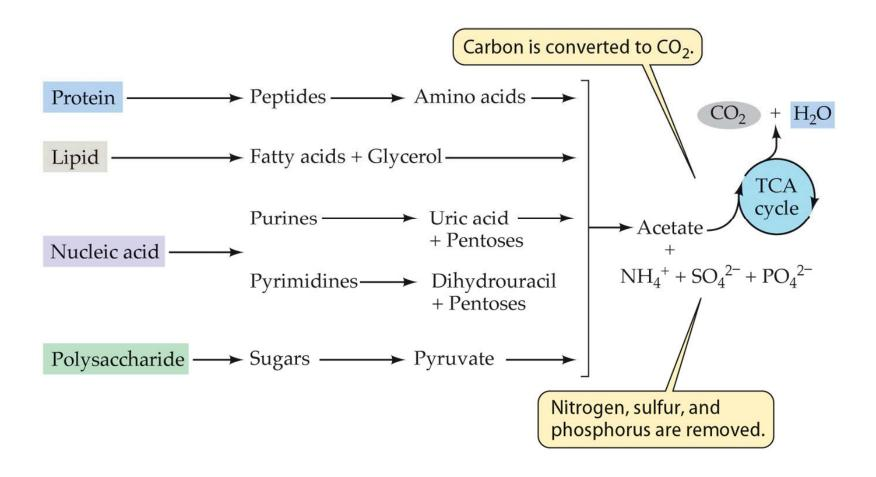
Reservoir	Carbon (gigatons) <sup>a</sup>	Percent of total carbon on Earth
Oceans	$38 \times 10^3 (>95\%)$	0.05
Rocks and sediments	is inorganic C) $75 \times 10^6$ (>80% is inorganic C)	>99.5 <sup>b</sup>
Terrestrial biosphere	$2 \times 10^3$	0.003
Aquatic biosphere	1–2	0.000002
Fossil fuels	$4.2 \times 10^{3}$	0.006
Methane hydrates <b>Atmosphere</b>	10 <sup>4</sup> <b>720</b>	0.014 <b>0.005</b>

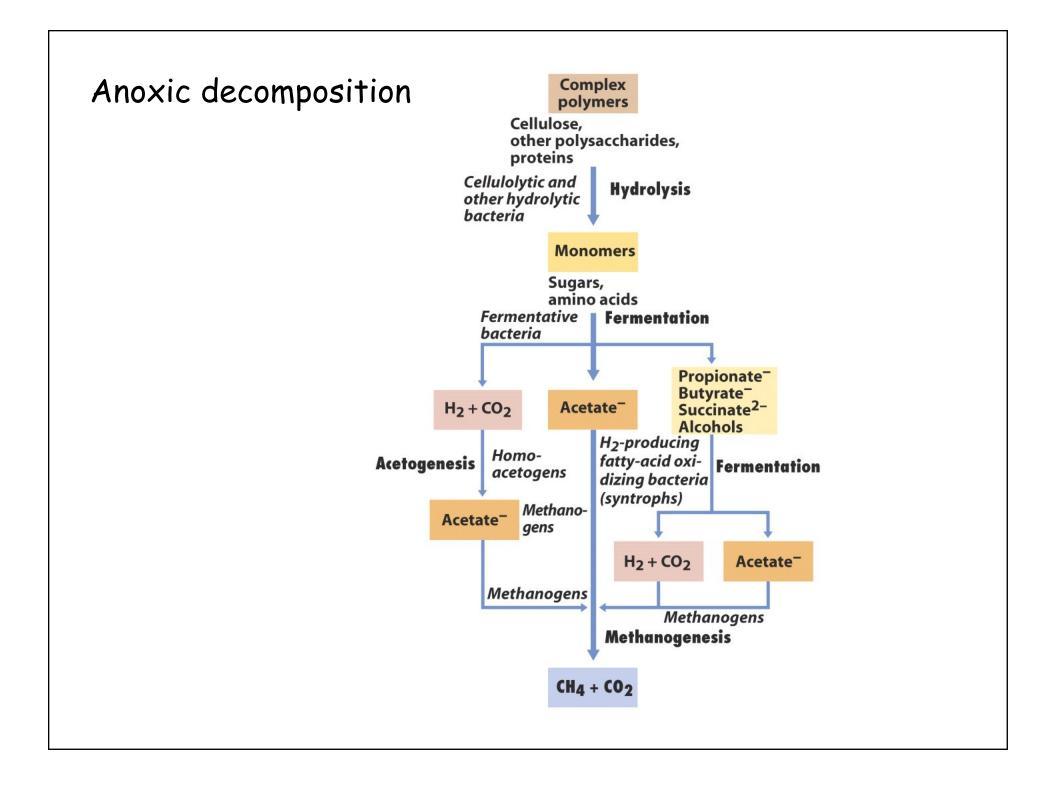
<sup>&</sup>lt;sup>a</sup> One gigaton is 10<sup>9</sup> tons. Data adapted from *Science* 290:291–295 (2000).

<sup>&</sup>lt;sup>b</sup> Much of the organic carbon is in prokaryotic cells.



## Fate of major biomolecules





## Take Home Message

- The oxygen and carbon cycles are interconnected through the complementary activities of autotrophic and heterotrophic organisms.
- Microbial decomposition is the single largest source of  $CO_2$  released to the atmosphere.

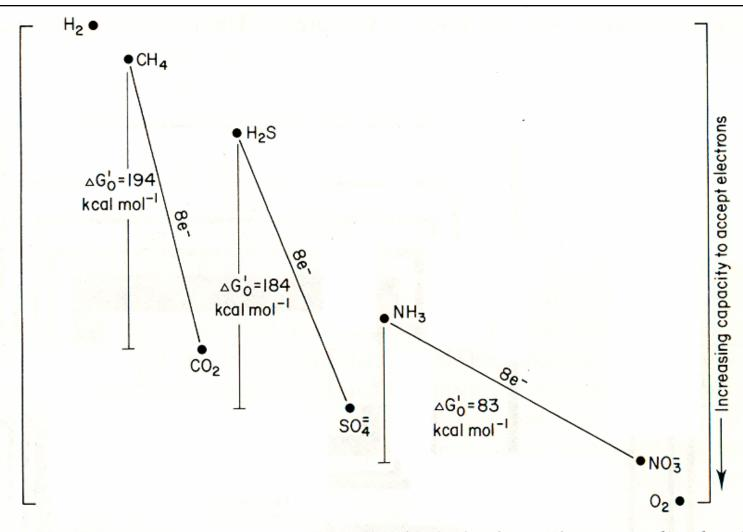


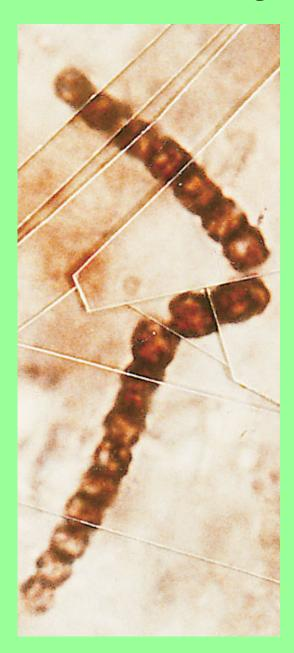
Fig. 22. A comparison between C, S and N oxidation/reductions. The most reduced and the most oxidized compounds of the C, S and N cycles are arranged in pairs, separated by a distance which represents an  $8 e^-$  difference between the extremes. Given vertically are the  $G'_{\circ}$  for the oxidation, by  $O_2$ , of the reduced form. There is a decreasing energy yield through the series C, S to N which is represented by the vertical distance between the oxidized and the reduced forms. The location of the lines relative to each other is only approximately correct and is designed to illustrate the decrease in reducing potential through the series  $H_2$ ,  $H_2$  to  $H_3$  and the increase in oxidizing potential through the series  $H_2$ ,  $H_2$  to  $H_3$  and the

# Microbes and Origins of Life

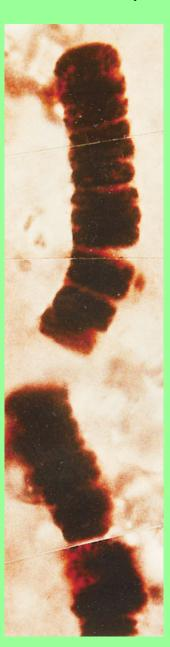
Evolution has occurred almost elusively in a microbial world !!!

## Oldest Known Fossils of Living Organisms (~3500 Mya)







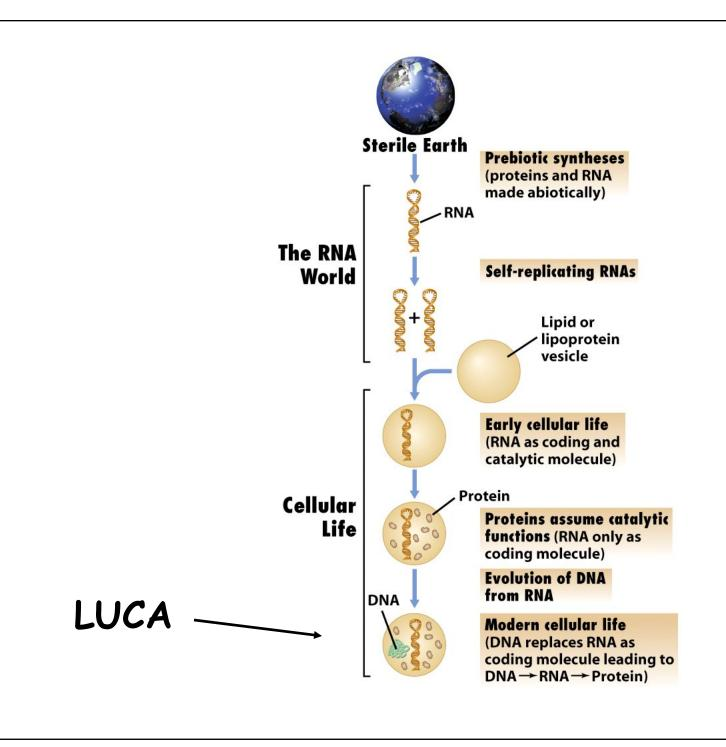


## Living Columnar Stromatolites, Shark Bay, Western Australia



#### Modern Stromatolites from Yellowstone Natl. Park





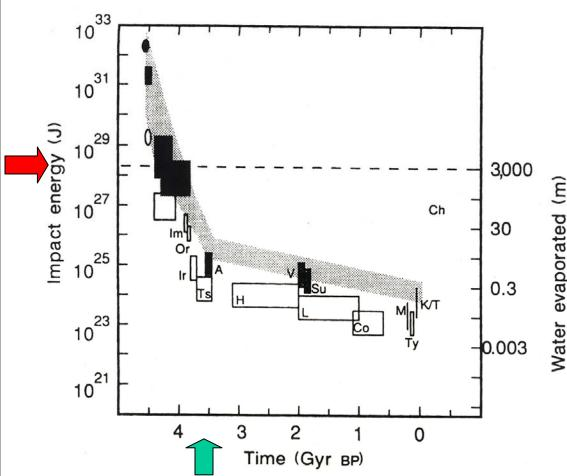
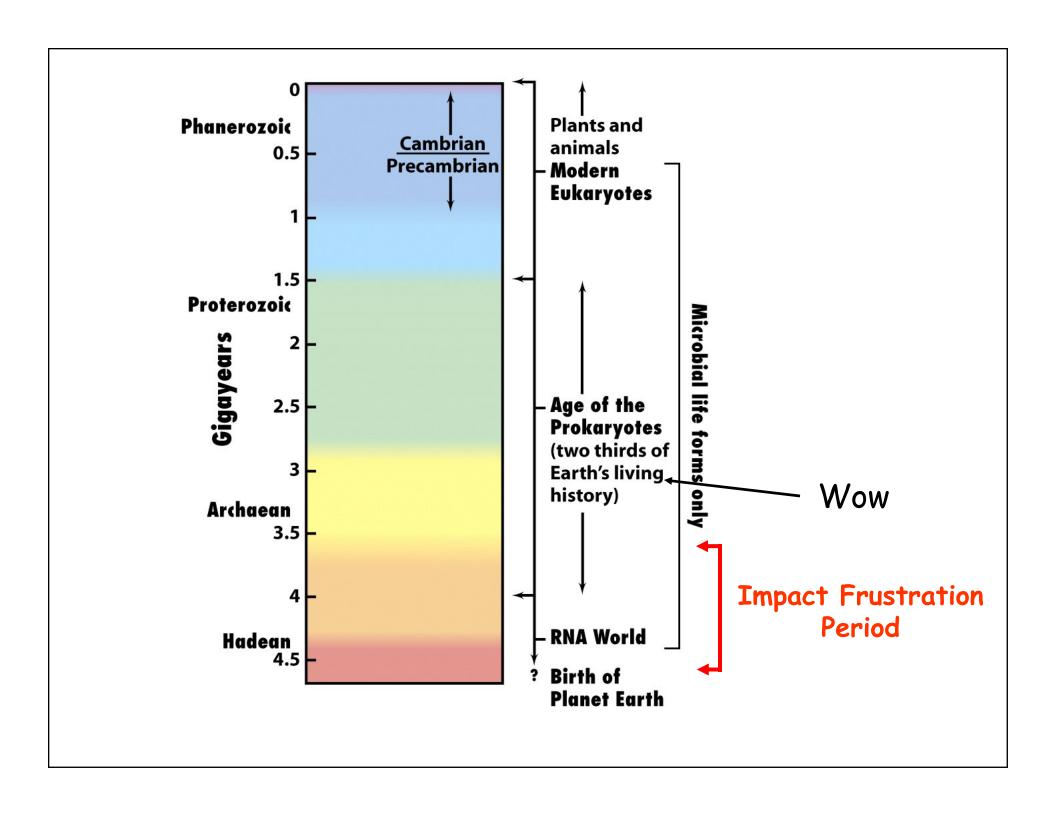


FIG. 1 The largest impacts on Earth and Moon. Open boxes are lunar, filled boxes terrestrial. Lunar craters are Tycho, Copernicus, Langrenus, Hausen, Tsiolkovski, Iridum, Orientale and Imbrium. Terrestrial events are the K/T impact, Manicougan, Sudbury, Vredevort and an impact energy corresponding to the thickness of Archaean spherule beds. Ovals are self energies of formation; the early box refers to a possible Moon-forming impact. Impact estimates between 3.8 and 4.4 Gyr are discussed in the text. The stippled region for Earth is inferred from these data. The depth of ocean vaporized by the impact is also given; the dashed line corresponds to an ocean-vaporizing impact. A possible but extremely unlikely collision with Chiron is placed safely in the future.

Impact Frustration
period forces origins of
life into a narrow time
period to have gotten
started!

Hydrothermal vents may have served as zones of refuge.



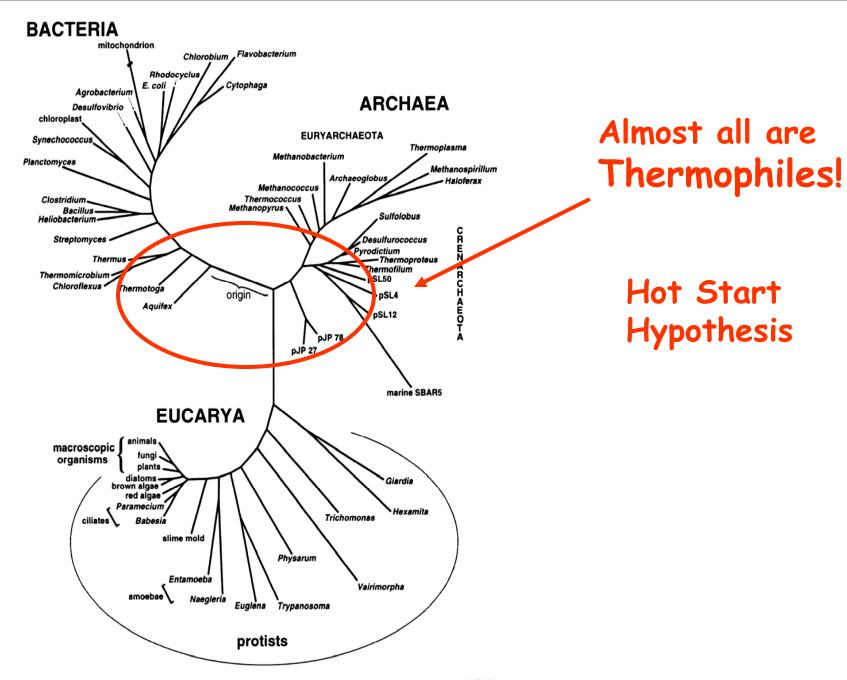


Figure 1. Diagrammatic "Universal" phylogenetic tree of life, based on small-subunit ribosomal RNA sequences. Based on analyses of Barns et al. (1996b), Olsen et al. (1994), and Sogin (1994).

